THANK YOU FOR YOUR PURCHASE!

Resources

- Kim Maloney, Music Teacher Resources

Join the MTR FREE RESOURCE LIBRARY

Join the MTR MEMBERSHIP

SIGN UP and become a member of the MTR Email Club to gain exclusive

FREEBIES!

CHECKOUT the MTR Membership



TERMS OF USE / COPYRIGHT



By purchasing and/or downloading this electronic file, you agree to the terms of use stated below. For **personal** and **single-classroom use only**. If you are a traveling teacher and have more than one classroom, you may use it for each of your classrooms. No part of this file may be posted online, copied, or sold without the direct permission of the author. Violations are subject to penalties. If you would like to share this resource with friends, go back to <u>Teachers</u>

Pay Teachers and purchase additional licenses.

CLIP ART & FONTS

STAY CONNECTED






















Do your students need more practice learning note values and reading rhythms?

Check out some of our best-selling products by CLICKING on the image below, or visit my store HERE.













To preview and wish list more



resources

Click Here



-}-}-}-

Name:			Date:		
1. Circle th	ne note that	receives 1	. count		
O					
2. Circle tl	he note that	receives 4	1 counts		
0	0.				
3. Circle th	ne note that	receives 2	counts		
O	0.				
4. Circle th	he note that	receives 3	3 counts		
O	0.				
5. Circle tl	ne note that	receives 1	∕2 of a count		
O					
6. Circle tl	ne note that	receives 1	4 of a count		
O	0.				



ANSWERS

1. Circle the note that receives 1 count



2. Circle the note that receives 4 counts



3. Circle the note that receives 2 counts



4. Circle the note that receives 3 counts



5. Circle the note that receives $\frac{1}{2}$ of a count



6. Circle the note that receives $\frac{1}{4}$ of a count





Name:		Date:		
	ne note that 	receives 3	counts	D
О.	0.	0		
2. Circle th	ne note that	receives c	ı¼ of a coun	†
0	0.			
3. Circle th	ne note that	receives 6	counts	
0.		•.		
4. Circle th	ne note that	receives 1/2	½ of a counts	
O	0.		•	
5. Circle th	ne note that	receives 1	.½ counts	
0.	0	•.		
6. Circle th	ne note that	receives 4	-counts	
O				



ANSWERS

1. Circle the note that receives 3 counts



2. Circle the note that receives a $\frac{1}{4}$ of a count



3. Circle the note that receives 6 counts



4. Circle the note that receives ½ of a counts



5. Circle the note that receives 1½ counts



6. Circle the note that receives 4 counts



